

EVERYTHING YOU NEED AND MORE



WORKS FOR YOU.™

MADE FOR YOU

Terex Cranes has upgraded its line of tower cranes with the addition of the new Terex SK 452-20 hammerhead tower crane. The new model has a maximum capacity of 22 US tons and a jib capacity of 2.75 US tons at 262 ft.

| Crane | Max. load | | jib length (ft) | | | | | | | | | |
|-----------|-----------|-----|-----------------|-----|-----|-----|-----|----------|-----|------|--|--|
| model | (USt) | 131 | 148 | 164 | 180 | 197 | 213 | 230 | 246 | 262 | | |
| SK 415-20 | 22.0 | _ | <u> </u> | _ | - | _ | _ | <u> </u> | | 2.53 | | |
| SK 452-20 | 22.0 | | | | | | | | | 2.75 | | |
| SK 575-32 | 35.3 | | | | | | | | | 4.29 | | |



INCREASE YOUR DAILY OUTPUT

| | | 66 ft | 82 ft | 98 ft | 115 ft | 131 ft | 144 ft | 148 ft | 164 ft | 180 ft | 197 ft | 210 ft | 213 ft | 230 ft | 246 ft | 259 ft | 262 ft |
|-----------------------------|-------|--------|--------|--------|--------|--------|--------|--------|--------|--------|--------|--------|--------|--------|--------|--------|--------|
| 22,100 lbs → 94 ft | lbs 2 | 22,100 | 22,100 | 20,929 | 17,326 | 14,652 | | 12,597 | 10,962 | 9,644 | 8,531 | | 7,602 | 6,807 | 6,129 | | 5,525 |
| 44,200 lbs → 52 ft l | lbs 3 | 33,084 | 24,929 | 19,625 | 15,890 | 13,127 | | 10,984 | 9,304 | 7,912 | 6,763 | | 5,812 | 4,973 | 4,265 | 3,754 | |
| | | | | | | | | | | | | | | | | | |
| | | | | | | | | | | | | | | | | | |
| 22,100 lbs → 131 ft | lbs 2 | 22,100 | 22,100 | 22,100 | 22,100 | 22,100 | | 19,227 | 16,929 | 15,028 | 13,481 | | 12,155 | | | | |
| 44,200 lbs → 71 ft | lbs 4 | 44,200 | 37,194 | 29,747 | 24,509 | 20,619 | | 17,636 | 15,249 | 13,326 | 11,713 | 10,608 | | | | | |
| | | | | | | | | | | | | | | | | | |
| | | | | | | | | | | | | | | | | | |
| 22,100 lbs → 148 ft | lbs 2 | 22,100 | 22,100 | 22,100 | 22,100 | 22,100 | | 22,100 | | | | | | | | | |
| 44,200 lbs → 86 ft | lbs 4 | 44,200 | 44,200 | 37,548 | 31,161 | 26,410 | 23,426 | | | | | | | | | | |


See datasheet for full charts

Equipped with a new hoist winch system, the SK 452-20 boasts an impressive maximum hoisting speed of **623 ft/min** and a drum capacity of **3,248 ft**. This combination of capacity and speed allows the crane operator to efficiently complete his or her daily work. All components feature proven and reliable technology. The control system has been designed to check and monitor all crane movements providing instant and accurate information. Hoisting, trolleying and slewing are provided with variable frequency mechanisms for outstanding performances. Trolley speeds range up to **312 ft/min** while slewing can reach up to **0.9 rpm**.



OUTSTANDING FREESTANDING AND UNDER HOOK HEIGHTS

When the building's height is the most difficult challenge, the SK 452-20 is a solution for most of your jobsites. The design and strength of the towers, the capacity of the hoist drum and the speed of its winches deliver efficiently on the most demanding jobsite. Outstanding freestanding heights allow a good return on investment by fast erection time and reduced use of tie-in.



TEREX®TRANSFER MASTS

Our cranes can be equipped with a series of options which allow you to erect and operate the best tower crane for your needs. One of these options is the Transfer Mast system. Terex Transfer Masts let you do more with less.

Connect any two tower crane systems from Terex and/or our legacy brands, Peiner and Comedil, to form a new versatile and productive tower crane system - and you will gain the benefits of both systems and more.

You will benefit from:

- Improved freestanding capabilities.
- Reduced assembly time no need for anchoring collars.
- · A wide range of combinations using varying tower sections and upper parts help meet the exact needs of the job.
- · A high return on investment through improved utilization of existing tower system sections in inventory.

| | Transfer | mast line | |
|-------------|-----------|------------|------------|
| TS16-TS12 | TS16-TS21 | TS23-TS21 | TS23-H20 |
| HD23- TS23 | HD23-H20 | HD23-TS212 | HD23-TS213 |
| TS213-TS212 | HD33-TS21 | HD33-HD23 | HD45-HD23 |



CONFIGURE, OPERATE AND MONITOR THE NEW SK 452-20

Easy to use interface and control system helps the operator to simply set crane's configuration, customize the speed of movements and focus on the job. Whether working in the cabin or connected remotely you always have real time crane data to allow you the right management of your machine.

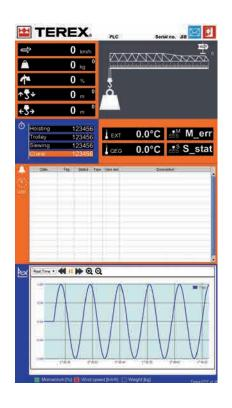


CABIN

Comfortably set crane configuration and operate the crane.

- 7" full color, anti-glare, multi-language display
- Operator's profiles for customized speeds
- · Limit switches setting
- · Alarm history
- Ergonomic joysticks
- Trouble shooting





REMOTE ACCESS

Be informed and check all relevant crane data remotely. Monitoring will help understand job site development and crane performance to optimize efficiency and results.

- · Actual crane data
- Historical crane data
- Weather conditions
- Working hours
- Active alarms
- · Alarm history with email notification



DETAILS THAT MAKE THE DIFFERENCE



Automatic greasing of the slewing ring for ease of crane care and reduced downtime



Easy and time saving set-up, directly from the cabin, for all crane configuration limit settings



Tower masts with pre-assembled aluminium ladders and platforms. Max. durability for an increased return of investment. Quick and simple set up




Ergonomic joystick with customized functions and possibility to control optional camera connections



Emergency push button within operator reach when monitoring and maintaining the crane



Indicator lights to inform of wind speed and load moment



Time saving cable connections



New counter-jib design with quick engagement for easy maintenance and transportation



New cabin platform design with wide access to the counter-jib and resistor for better cable management

A COMPLETE PRODUCT OFFERING: FROM THE CITY CLASS RANGE TO THE BIGGEST LUFFING JIB CRANES

FLAP TOP

Flat top tower cranes don't have the tower head and tie bars of conventional cranes, so they can be easily used in conjunction with other tower cranes at sites where space is confined, and can also lower investment costs by utilizing fewer tower segments. Terex flat top models are available from 1.7 USt to 44 USt max capacity with jib lengths up to 276 ft. Your best choice from the city class range to the biggest flat top cranes.

| Crane | Max. load | | | | | jib len | gth (ft) | | | | |
|------------------------|-----------|-----|-----|-----|-----|---------|----------|-----|-----|-----|-----|
| model | (USt) | 79 | 148 | 164 | 180 | 197 | 214 | 230 | 246 | 262 | 276 |
| FC 6.24H | 1.7 | 0.6 | | | | | | | | | |
| CTT 91-5 | 5.5 | | | 1.5 | | | | | | | |
| CTT 132-6 | 6.6 | | | | 1.6 | | | _ | | | |
| CTT 132-6 CTT 162-8 | 8.8 | | | | | | 1.6 | | | | |
| CTT 182-8 | 8.8 | | | | | | 2.2 | | | | |
| CTT 191-10 | 11.0 | | | | | | 2.2 | | | | |
| CTT 231-12 | 13.2 | | | | | | | 2.3 | | | |
| CTT 332-16 | 17.6 | | | | | | | | 3.3 | | |
| CTT 361-18 | 19.8 | | | | | | | | 3.7 | | |
| CTT 361-20 | 22.0 | | | | | | | | 3.7 | | |
| CTT 561/A-20 | 22.0 | | | | | | | | | | 2.4 |
| CTT 561/A-32 | 35.2 | | | | | | | | | | 1.6 |
| CTT 721-40 | 44.0 | | | | | | | | | | 3.7 |

LUFFING JIB

Luffing jib tower cranes are specially designed for urban areas. They feature outstanding reach without requiring too much room for slewing motions - a special advantage if many cranes are working at the same time on highrise buildings. These cranes are also common on power plant sites and ports. Terex luffers range from 11 USt to 72.7 USt.


| Crane | Max. capacity | | | jib len | gth (ft) | | | | |
|-------------|---------------|-----|--|---------|----------|-----|-----|-----|------|
| model | (USt) | 98 | | 164 | 180 | 197 | 213 | 230 | 246 |
| CTL 140-10 | 11.0 | | | 1.9 | | | | | |
| CTL 180-16 | 17.6 | | | 1.9 | | | | | |
| CTL 260-18 | 19.8 | | | | 3.4 | | | | |
| CTL 340-24 | 26.4 | | | | 4.4 | | | | |
| CTL 430-24 | 26.4 | | | | | 6.0 | | | |
| CTL 630B-32 | 35.2 | | | | | | 7.3 | | |
| CTL 650F-45 | 49.6 | | | | | | 7.7 | | |
| CTL 1600-66 | 72.7 | | | | | | | | 17.6 |
| CDK 100-16 | 17.6 | 3.5 | | | | | | | |



SUPPORTING YOUR JOBSITE FROM DAY ONE

Buying a crane is an important decision. The crane must match customer and jobsite requirements and offer a high return on investment. We are here to support you from the first steps of your buying decision on through the life of the crane. Our application engineering department is always available to answer your technical questions. Our team of professionals can also help you find the best solutions for:

- Feasibility studies for special applications
- Job site layout
- Tower crane installations and structural FEA
- Internal/external climbing solutions
- · Additional services/solutions tailored to meet your needs



FINANCIAL SERVICES DESIGNED WITH YOU IN MIND

Terex Financial Services™

Your daily business is lifting. Ours is to support you with the financial flexibility and security that the ever-dynamic crane business requires.





WORKS FOR YOU.™

Your contact information



Contact us to learn how we can work for you.

www.terex.com/cranes

February 2017. Product specifications and prices are subject to change without notice or obligation. The photographs and/or drawings in this document are for illustrative purposes only. Refer to the appropriate Operator's Manual for instructions on the proper use of this equipment. Failure to follow the corresponding Operator's Manual when using our equipment or to otherwise act responsibly may result in serious injury or death. The only warranty applicable to our equipment is the standard written warranty applicable to the particular product and sale and Terex makes no other warranty, express or implied. Products and services listed may be trademarks, service marks or trade-names of Terex Corporation and/or its subsidiaries in the USA and other countries. All rights are reserved. Terex, the Terex Crown design, Demag and Works For You are trademarks owned or licensed by Terex Corporation or its subsidiaries.

Please note: Not all products are available in all countries according to legal requirements. Please consult your local Terex distributor for more information.

Copyright Terex Cranes 2017



WORKS FOR YOU.™