NOBLE

Easy.Safe.Lifting.



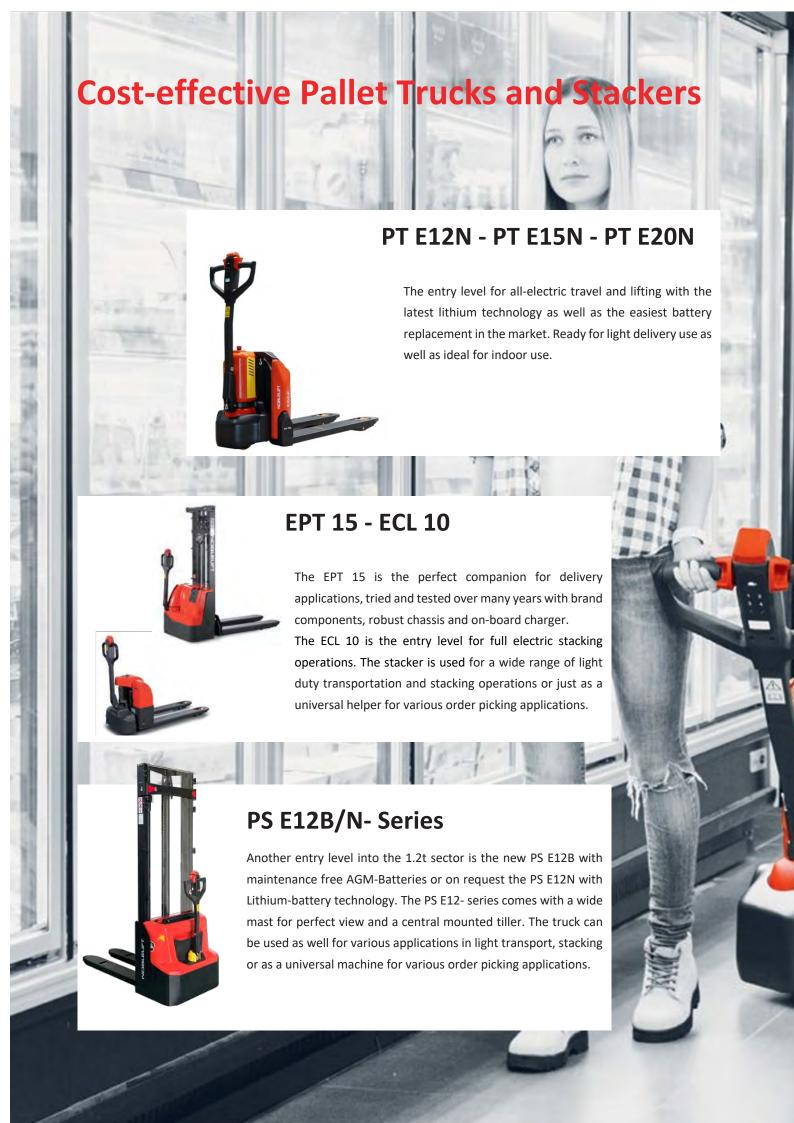


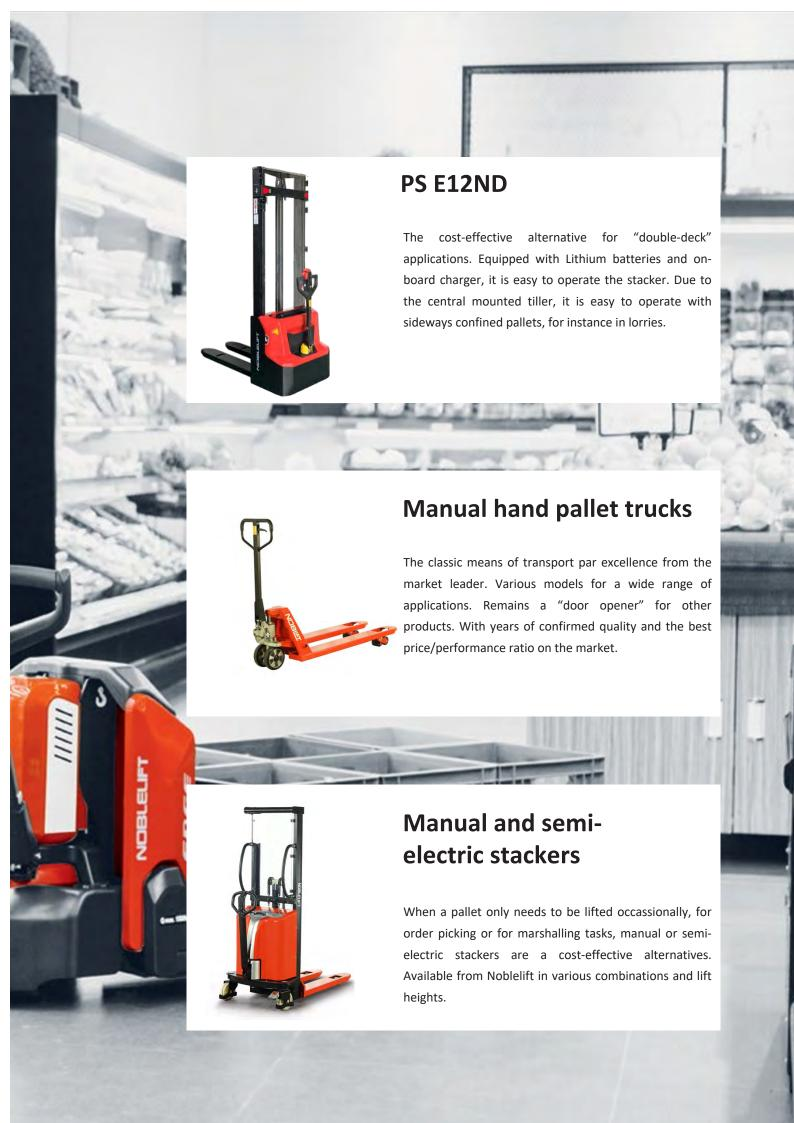
around the world. The European competence centre based in the northern Hamburg region helps to ensure that dealers have the perfect solutions for their customers at all times.

Noblelift Intelligent Equipment Co., Ltd. is one of the world's leading manufacturers in material handling equipment. Decades of experience and consistent customer focus have made it possible to develop new solutions continually.

Fast, Simple, Comprehensive. A single point of contact for all queries. Through our European dealer network, our customers can obtain every product, from hand pallet trucks to lifting tables and electric pedestrian trucks to forklift trucks and work platforms, directly from one single source.

Our many years of experience, the expertise we have acquired and continuous ongoing development have made us what we are today: an international technology company that offers complete solutions for all aspects of lifting technology.





# **Professional Electric Pallet Trucks and Stackers**



# PT16L/ 20L/ 25L

The robust electric pallet trucks designed for professional transport with capacities of 1.6t-2.5t. Fitted with components from leading brand manufacturers for reliability and operational capability.

#### PT 20I/ PT 20D



The ergonomic professional helpers with initial lift (PT 20I, lift height 800mm) or double deck (PT 20D). Also often named as ergonomic lift versions.

NOBLELIF



## PT 20N/ 25N

Designed for use over longer distances, this model series comes with a flip-down ride-on platform as well with traction motors that achieve travel speeds of 7.5/8.0 km/h. The brand components ensure reliability in everyday use.

#### **PT 25P**



The more professional version with high travel speeds of up to 12.5 km/h. Available with foldable flip-down- platform or with fixed standing platform.







The OPL 25 with fork lengths of up to 2400mm speeds up tasks in dispatch warehouses as well as over longer distances.

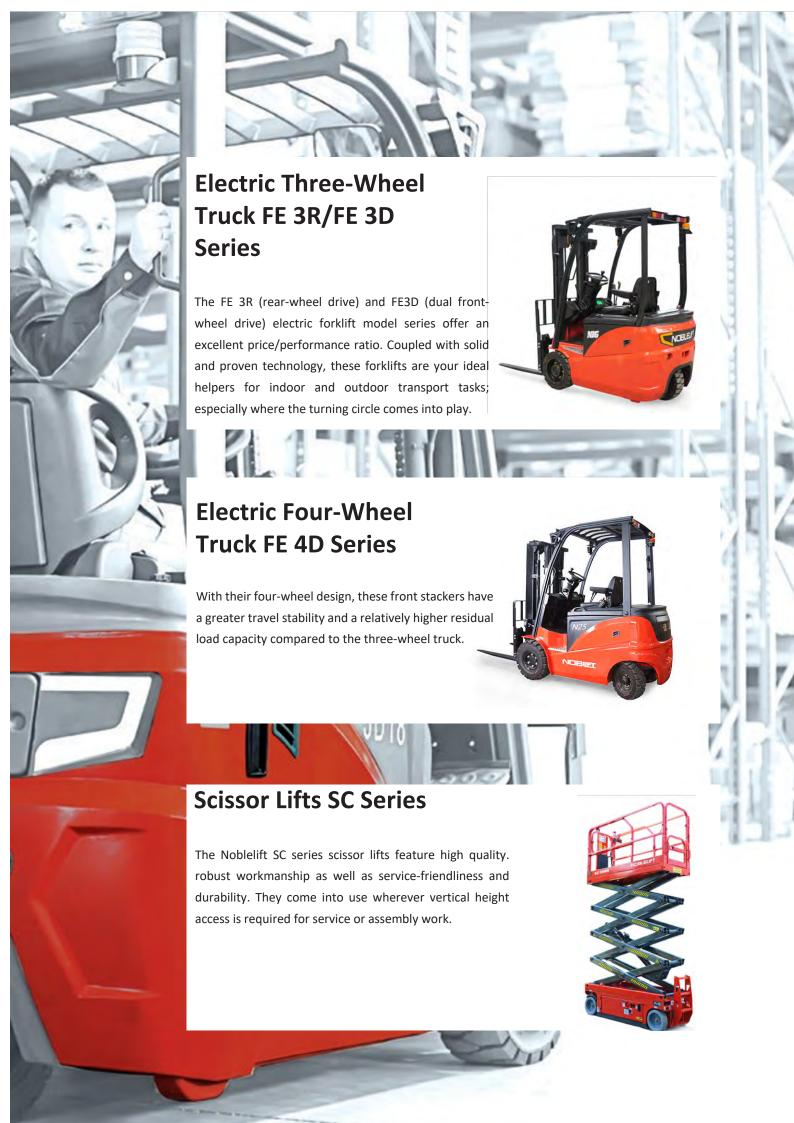
NOBLELIFT

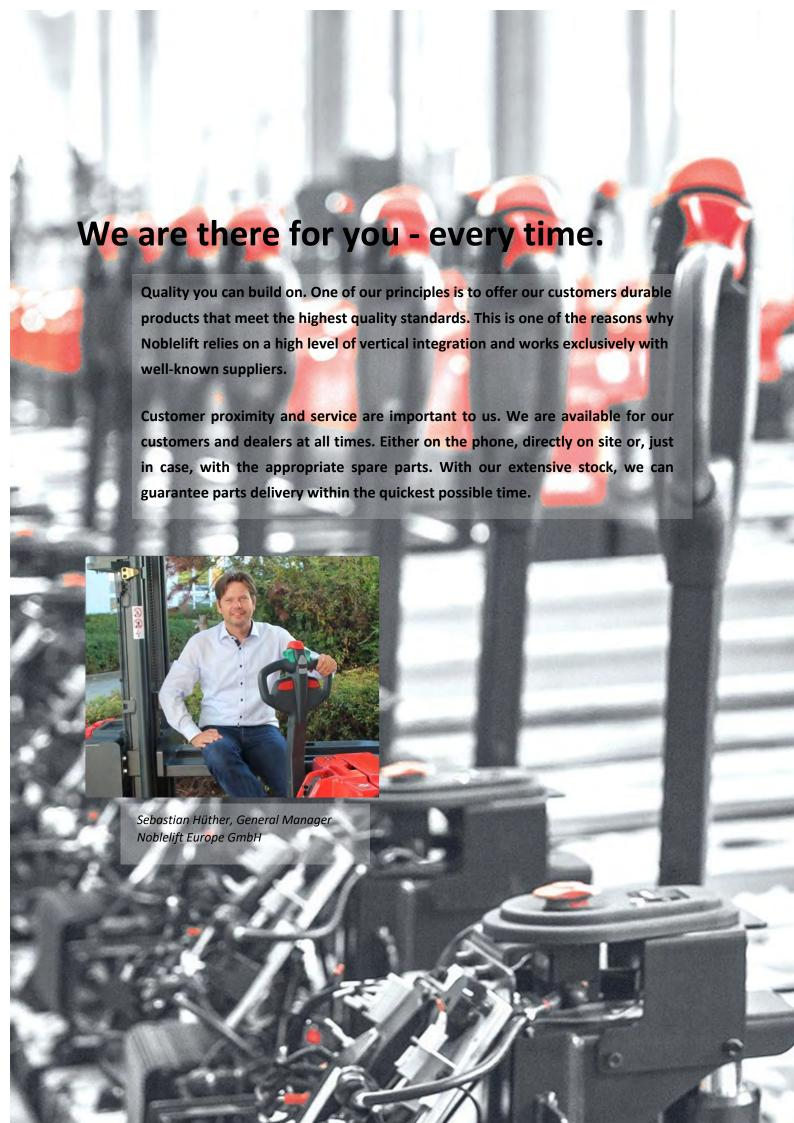
## T E10/ T30 pedestrian/ rider tractors


These tractors are used where physical pushing can be made easier by using machinery. The T E10 can be used for example to push or pull shopping trolleys or hospital beds.

#### **Reach Truck RT Series**

The specialist for high-bay warehouses and logistics centres. The RT series is the right choice when it comes to working in confined spaces and at height. With its support arm-based and cantilevered design when the mast is extended, the vehicle is shorter and therefore perfectly equipped for special storage situations.







# NOBLE

Easy.Safe.Lift.

#### **Noblelift Europe GmbH**

Werner-von-Siemens-Str. 12 D- 24568 Kaltenkirchen, Germany Phone: +49 (0) 4191- 9537897 email: mail@noblelifteurope.com





