

Table *line* Rotary tables / Rotary tilt tables

Top positioning accuracy for ultra-precise 5-axis machining



SPINDLE TECHNOLOGY I SYSTEM TECHNOLOGY I DRIVE TECHNOLOGY I SERVICE SOLUTIONS

www.kessler-group.biz



Rotary tables and rotary tilt tables with KESSLER motors

Stay a revolution ahead with the KESSLER Table line

The KESSLER Table *line* includes single-axis rotary tables and dual-axis rotary tilt tables. It incorporates the renowned KESSLER know-how for superior quality and innovative technology. The individual components form a modular system which can be configured to suit your specific requirements. Allow us to build the ideal system for your application environment.

Heavy workpieces can be quickly positioned and secured. High positioning accuracy ensures precise results for 5-axis machining. KESSLER's very latest torque motor generation, the ultra-flexible rotary and rotary tilt tables feature high acceleration and tilting speeds for maximum productivity. High-speed rotary tables can also be used for turning operations.

End-to-end precision from the components to the on-site service

Founded in 1923 by Franz Kessler, the company has developed to become the leading supplier of motor spindles as well as directly driven 2-axis heads and rotary tilt tables for the machine tool industry. KESSLER is proud to list many major companies from the mechanical engineering sector amongst its long-standing customers.

With the expertise of more than 95 years, KESSLER is continuously developing and optimising its products. The KESSLER product range serves a wide range of sectors, processes and applications. Close cooperation with our customers remains our key focus. The extensive product range, from hightech spindles, 2-axis heads, rotary and rotary tilt tables to motors and direct drive systems, enables KESSLER to implement customised solutions with speed and flexibility.

Service is a matter of trust. Rely on us as your trusted service partner: KESSLER has an established global network of technology and service centres.



Experts for simultaneous processing

The right table for every workpiece: Modular table system from MINI to LARGE

KESSLER Table *line*



MINI 1AT 400/600 (MT)	SMALL 1AT 500/630 (MT)	MEDIUM 1AT 630/800 (MT)	LARGE 1AT 800/1,000 (MT)
	-134.1-		

Individually customized to your requirements:

• 2 drive axes for 3 sizes:

The rotary tilt tables MINI 2AT one-sided and SMALL 2AT both-sided, plus SMALL 2AT one-sided and MEDIUM 2AT both-sided each having the same drive components.

• Table cartridge:

use as high-speed rotary version for milling-turning operations or with lower speed for just milling and drilling operations.

All advantages at a glance

- 5-axis simultaneous processing with direct drive
- Precision stops and defined tilting axis height Simple adjustment in the machine tool
- Modular design for individual configuration
- Highly flexible and suitable for a wide variety of applications, easy to change table plate
- Various table plates available – individual shapes can be defined as required

- Precise machining results due to high positioning accuracy
- Very maintenance friendly Worn parts can be easily replaced on site

 More dynamic due to powerful KESSLER COOLMOTION[®] motors

COOL**MOTION**

R)

- Turning operation option with high-speed rotary tables
- Extremely robust designed with high rigidity
- **High productivity** due to fast acceleration and tilting speed
- Cable carrier on the left or right

HIGH QUALITY

MADE IN GERMANY

MINI 1AT





	Milling table cartridge MINI 1AT	Milling-turning table cartridge MINI 1AT MT	Positioning table MINI 1AT P
Table plate diameter (mm)	400-600	400-600	500
Maximum speed (rpm)	200	1,500	25
Maximum vertical workpiece weight (kg)	1,000	700	1,000
Maximum horizontal workpiece weight (kg)	∭ 500	350	-
Total height (mm)	300	300	215
Torque S1 (Nm)	400	450	265/530
Maximum torque (Nm)	800	750	800
Clamping	Hydraulic / Pneumatic table	Hydraulic	Hydraulic
Clamping torque (Nm)	2,000	2,000	2,040
Measuring system	Absolute	Absolute	Absolute
Accuracy of measuring system (")	± 5	± 5	± 7.5
Cooling	Water	Water	Convection / Water

Positioning tables <u>cannot</u> be used in rotary tilt tables!





SMALL 1AT

	Milling table cartridge SMALL 1AT	Milling-turning table cartridge SMALL 1AT MT	Positioning table SMALL 1AT P
Table plate diameter (mm)	500-630	500-630	630
Maximum speed (rpm)	100	1,200	25
Maximum vertical workpiece weight (kg)	2,000	1,000	2,000
Maximum horizontal workpiece weight (kg)	-(()- 850	500	-
Total height (mm)	355	355	300
Torque S1 (Nm)	1,040	1,250	430/860
Maximum torque (Nm)	2,080	1,875	1,290
Clamping	Hydraulic / Pneumatic tabl	e Hydraulic	Hydraulic
Clamping torque (Nm)	3,200	3,200	4,500
Measuring system	Absolute	Absolute	Absolute
Accuracy of measuring system (")	± 5	± 5	± 6
Cooling	Water	Water	Convection / Water

Positioning tables <u>cannot</u> be used in rotary tilt tables!



		Milling table cartridge MEDIUM 1AT	Milling-turning table cartridge MEDIUM 1AT MT	Positioning table MEDIUM 1AT P
Table plate diameter (mm)		630-800	630-800	800
Maximum speed (rpm)		100	1,000	25
Maximum vertical workpiece weight (kg)	\bigcirc	3,000	1,700	3,000
Maximum horizontal workpiece weight (kg)	-(())-	1,200	850	-
Total height (mm)		338	353	300
Torque S1 (Nm)		1,850	2,100	750/1,500
Maximum torque (Nm)		3,700	3,100	2,240
Clamping		Hydraulic/Pneumatic table	Hydraulic	Hydraulic
Clamping torque (Nm)		4,000	4,000	7,000
Measuring system		Absolute	Absolute	Absolute
Accuracy of measuring system (")		± 5	± 5	± 5
Cooling		Water	Water	Convection / Water

Positioning tables <u>cannot</u> be used in rotary tilt tables!

MEDIUM 1AT





LARGE 1AT

		Milling table cartridge LARGE 1AT	Milling-turning table cartridge LARGE 1AT MT	Positioning table LARGE 1AT P
Table plate diameter (mm)		-	1,000	1,000
Maximum speed (rpm)		-	800	25
Maximum vertical workpiece weight (kg)	\bigcirc	-	3,000	4,000
Maximum horizontal workpiece weight (kg)	-(((e)-	-	1,500	-
Total height (mm)		-	494	300
Torque S1 (Nm)		-	2,000	970/1,940
Maximum torque (Nm)		-	3,000	2,720
Clamping		-	Hydraulic	Hydraulic
Clamping torque (Nm)		-	7,500	9,000
Measuring system		-	Incremental	Incremental
Accuracy of measuring system (")		-	± 5	± 5
Cooling		-	Water	Convection / Water

Positioning tables <u>cannot</u> be used in rotary tilt tables!

Modular extensions (MINI to LARGE 1AT)

÷

- + Pressure monitoring
- + Pallet changer
- Rotary union*

÷

- + Prepared for balancing monitoring system
- Pneumatic clamping

*MINI 1AT MT with rotary union "max 1.200 rpm

MINI 2AT

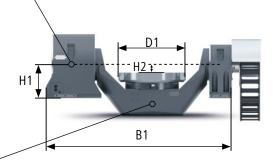
A-axis (tilting axis)


- Torque S1: 1,040 Nm
- Maximum torque: 2,080 Nm
- Maximum speed: 100 rpm
- Clamping: hydraulic / pneumatic table
- Clamping torque: 3,200 Nm
- Tilting angle: ± 120°
- Measuring system: absolute
- Accuracy of measuring system: ± 5"

C-axis (turning axis)

- Torque S1: 400 Nm
- Maximum torque: 800 Nm
- Maximum speed: 200 rpm
- Clamping: hydraulic / pneumatic table
- Clamping torque: 2,000 Nm
- Measuring system: absolute
- Accuracy of measuring system: ± 5"

Dimensions (mm)		
Table plate diameter	D1	400-600
Distance A-axis to table surface	H2	60
Total width	B1	1,377
Height of A-axis to mounting surface	H1	250
Workpiece-maximum Ø	mm	630
Maximum workpiece height	mm	315
Maximum workpiece weight	kg	500
Total weight	kg	950





Modular extensions available

A-axis

- + Pneumatic clamping
- + Leakage monitoring
- + Pressure monitoring
- + Cable carrier
- + Measuring system with enhanced accuracy for use with all standard control systems

C-axis

- + High-speed rotary (maximum speed: 1,500 rpm)
- + Pneumatic clamping
- + Leakage monitoring
- + Pressure monitoring
- + 4 and 8 channel rotary union
- + Pallet clamping system
- + Measuring system with enhanced accuracy for use with all standard control systems

SMALL 2AT

A-axis (tilting axis) One-sided drive

- Torque S1: 1,850 Nm
- Maximum torque: 3,700 Nm
- Maximum speed: 100 rpm
- Clamping: hydraulic / pneumatic table
- O Clamping torque: 4,000 Nm
- Tilting angle: ± 120°
- Measuring system: absolute
- Accuracy of measuring system: ± 5"

A-axis (tilting axis) Driven on both sides

- Torque S1: 2 × 1,040 Nm
- Maximum torque: 2 × 2,080 Nm
- Maximum speed: 100 rpm
- Clamping: hydraulic / pneumatic table
- Clamping torque: 2 × 3,200 Nm
- Tilting angle: ± 120°
- Measuring system: absolute
- Accuracy of measuring system: ± 5"

H1 H2 B1 C-axis (turning axis)

- Torque S1: 1,040 Nm
- Maximum torque: 2,080 Nm
- Maximum speed: 100 rpm
- Clamping: hydraulic / pneumatic table
- Clamping torque: 3,200 Nm
- Measuring system: absolute
- Accuracy of measuring system: ± 5"

Dimensions (mm)		Version driven on one side	Version driven on both sides
Table plate diameter	D1	500-630	500-630
Distance A-axis to table surface	H2	100	100
Total width	B1	1,625	1,820
Height of A-axis to mounting surface	H1	325/250	250
Workpiece-maximum Ø	mm	800	800
Maximum workpiece height	mm	400	400
Maximum workpiece weight	kg	850	850
Total weight	kg	1,320	1,400



Modular extensions available

A-axis

- + Pneumatic clamping
- + Leakage monitoring
- + Pressure monitoring
- + Cable carrier
- + Measuring system with enhanced accuracy for use with all standard control systems

C-axis

- + High-speed rotary (maximum speed: 1,200 rpm)
- + Pneumatic clamping
- + Leakage monitoring
- + Pressure monitoring
- + 4 and 8 channel rotary union
- + Pallet clamping system
- + Measuring system with enhanced accuracy for use with all standard control systems

MEDIUM 2AT

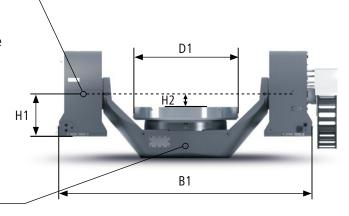
A-axis (tilting axis)


- Torque S1: 2 × 1,850 Nm
- Maximum torque: 2 × 3,700 Nm
- Maximum speed: 100 rpm
- Clamping: hydraulic / pneumatic table
- Clamping torque: 2 × 4,000 Nm
- Tilting angle: ± 120°
- Measuring system: absolute
- Accuracy of measuring system: ± 5"

C-axis (turning axis)

- Torque S1: 1,850 Nm
- Maximum torque: 3,700 Nm
- Maximum speed: 100 rpm
- Clamping: hydraulic / pneumatic table
- Clamping torque: 4,000 Nm
- Measuring system: absolute
- Accuracy of measuring system: ± 5"

Dimensions (mm)		
Table plate diameter	D1	630-800
Distance A-axis to table surface	H2	100
Total width	B1	1,992
Height of A-axis to mounting surface	H1	325
Workpiece-maximum Ø	mm	1,000
Maximum workpiece height	mm	500
Maximum workpiece weight	kg	1,200
Total weight	kg	2,150





Modular extensions available

A-axis

- + Pneumatic clamping
- + Leakage monitoring
- + Pressure monitoring
- + Cable carrier
- + Measuring system with enhanced accuracy for use with all standard control systems

C-axis

- + High-speed rotary (maximum speed: 1,000 rpm)
- + Pneumatic clamping
- + Leakage monitoring
- + Pressure monitoring
- + 4 and 8 channel rotary union
- + Pallet clamping system
- + Measuring system with enhanced accuracy for use with all standard control systems



KESSLER COOLMOTION®

COOL**MOTION**[®] for rotary tilt tables

- achieves a very high torque density
- facilitates a compact design
- optimizes simultaneous machining
- provides maximum standstill torque
- ensures minimum heat input in the machine structure



KESSLER is the innovation engine behind state-of-the-art direct drive technology and is renowned for powerful and energy-efficient motors with high torque density and top reliability even in high-demand applications. Practically-based simulations and individual customer calculations are a prerequisite for the development excellence of KESSLER motors.

The inverter-optimized COOL**MOTION**[®] motors are recognized for their low-loss design and enhanced heat dissipation. Innovative modifications of the motor components have enabled us to reduce the rotor and stator losses by 25%. Special construction measures have resulted in significantly enhanced heat dissipation.

The COOL **MOTION**[®] technology optimizes efficiency to a maximum.

Table *line* specials

KESSLER, a global table manufacturer, not only provides standard products but also customized special solutions



Multi-axis rotary tilt tables for simultaneous machining in multi-spindle machines

Highly dynamic positioning tables for up to 1,000 positioning cycles per minute



45° tables high-compact design, optimal for use in machines with little available space



One-arm rotary tilt tables compact design for simple table loading and good access during the machining process

All information has been carefully compiled and checked. The printed illustrations are of an explanatory nature and may differ from the actual design. Contents may change without prior notice due to the continuous development of our products. Availabilities and delivery times are subject to variability and have to be confirmed in each individual case. Subject to modification. E&OE. © Franz Kessler GmbH, September 2020. Reprinting, even in part, is only permitted with our approval. FK Edition 2020 PK1001-EN-V2.9



Operating Worldwide for our Customers



Germany

 Franz Kessler GmbH

 Franz-Kessler-Straße 2

 88422 Bad Buchau, Germany

 Tel.: +49 7582 809 - 0

 Fax: +49 7582 809 - 170

 E-Mail: info@kessler-group.biz

Taiwan

KESSLER Taiwan Ltd. No.347, Sec. 1 Nanshan Rd Luzhu District Taoyuan City 33861 Taiwan (R.O.C.) Tel.: +886 3 326 2256 Fax: +886 3 355 5014 E-Mail: info.tw@kessler-group.biz KESSLER energy GmbH Franz-Kessler-Straße 2 88422 Bad Buchau, Germany Tel.: +49 7582 809 - 0 Fax: +49 7582 809 - 170 E-Mail: info.energy@kessler-group.biz

China

KESSLER (Shanghai) Spindle Service Co., Ltd. Building #12 No.318 Yuanshan Rd Minhang District 201108 Shanghai, China Tel.: +86 21 6489 7034 Fax: +86 21 6489 7134 E-Mail: info.cn@kessler-group.biz

North Macedonia

KESSLER Macedonia DOOEL Ilinden Str. 32, N.21, 1041 Ilinden, Skopje, Republic of North Macedonia Tel.: +389 71 381 863 Biljana.Andova@kessler-group.biz

Russia

KESSLER East Ltd. Dorogobuzhskaja str., 14, bld. 6 121354, Moscow, Russia Tel.: +7 495 204 2450 E-Mail: info.ru@kessler-group.biz

USA

KESSLER USA Inc. 44099 Plymouth Oaks Blvd. Plymouth, MI 48170, USA Tel.: +1 734 404 0152 Fax: +1 734 404 0153 E-Mail: info.usa@kessler-group.biz