



[Preliminary Version]

Product Name: Integrated Air Quality Sensor Module

Item No.: AM1002

Version: V0.1

Date: September 17, 2020

Revision

No. Version	Content	Date
V0.1	The first version	2020-09-17

Integrated Air Quality Sensor Module



AM1002



Applications

- Air purifier
- Air quality monitor
- Air conditioner
- Ventilation system
- Consumer electronic products

Description

AM1002 is an integrated air quality sensor module with function of particle concentration, VOC concentration, temperature and relative humidity measurement. Particle concentration is measured by laser particle sensor which uses light scattering principle. It measures and calculates the suspended particle number exactly, and output particle mass concentration µg/m³ directly via mathematical algorithm and scientific calibration. VOC sensor is MOX type, which has extremely high sensitivity to various kinds of organic volatile gases such as formaldehyde, benzene, ethanol, formic acid, nicotine and some inorganic gas like carbon monoxide, ammonia, hydrogen.

Features

- •The smallest particle size of available measurement: 0.3µm
- •Real-time output particle mass concentration in µg/m3 available
- •High accuracy, high sensitive and quick response
- •Temperature compensation algorithm
- •Matrix calibration technology and optimized algorithm, for high accuracy and consistency
- •Siloxane resistance of VOC sensor, for long lifespan and high stability
- •Intelligent VOC auto-calibration strategy on site, maintenance-free
- -Small size, compact structure, easy to install

Working Principle

- The PM sensor integrated adopts laser scattering technology to detect particle mass concentration
- The VOC sensor is based on MOX technology
- The RH&T sensor integrated adopts capacitance resistance materials to detect indoor RH&T

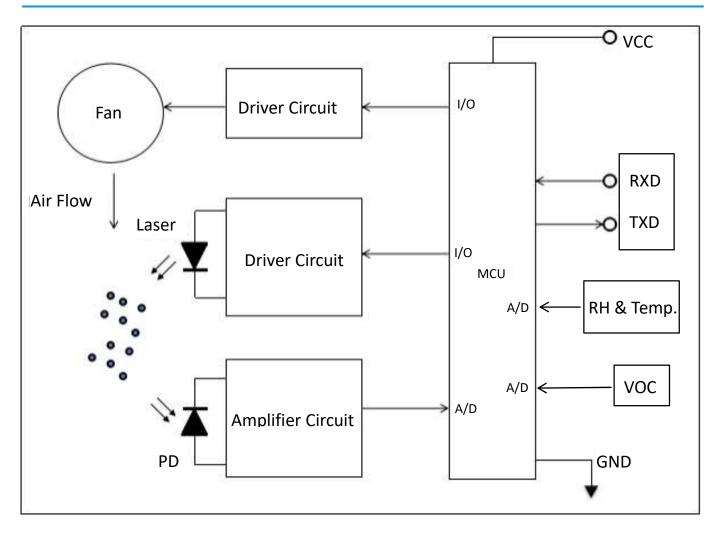
Specifications

Integrated Indoor Air Quality S	ensor Specification		
Operating principle	Laser scattering for particle measurement MOX for VOC measurement		
Measurement range	Particle: 0~5,000µg/m³ VOC: 0~10ppm Temperature: -20-70°C Humidity: 0-99%RH		
Measured particle range	0.3µm~10µm		
Particle output resolution	1 μg/m³		
VOC output resolution	1 ppb		
Temperature output resolution	0.1℃		
Humidity output resolution	0.1%		
Working condition	-20°C ~ 60°C, 0-95%RH (non-condensing)		
Storage condition	-40°C ~ 80°C, 0-95%RH (non-condensing)		
Particle accuracy	PM1.0/PM2.5: 0~100µg/m ³ : ±10µg/m ³ 101~500µg/m ³ : ±10% reading PM10: 0~100µg/m ³ : ±25µg/m ³ 101~500µg/m ³ : ±25% reading (GRIMM, 25±2°C, 50 ±10%RH)		
Temperature accuracy ¹	0°C ~ 40°C: ±1°C		
Humidity accuracy ²	Typical/Max: ±5%/±8% @5%-95%RH ²		
VOC Consistency	Typical/Max: 200ppb/250ppb OR 20%/25%, whichever is larger		
Sampling interval	Particle sampling: 1s VOC, Temperature & Humidity: 10.5s		
Response time	VOC: \leq 180 seconds; Particle: \leq 8 seconds; RH&T: \leq 8 seconds		
Power supply	DC 5V±0.1V, ripple wave<50mV		
Working current	≤100mA		
Standby current	≤200µA		
Dimensions	W38*H35*D12 mm		
Digital output	UART_TTL		
Life time	≥10 years		

Note 1: Temperature and humidity accuracy in the table are defined at stable environment

Note 2: Humidity accuracy is defined at temperature of $25\pm2^{\circ}C$

Internal Architecture Description



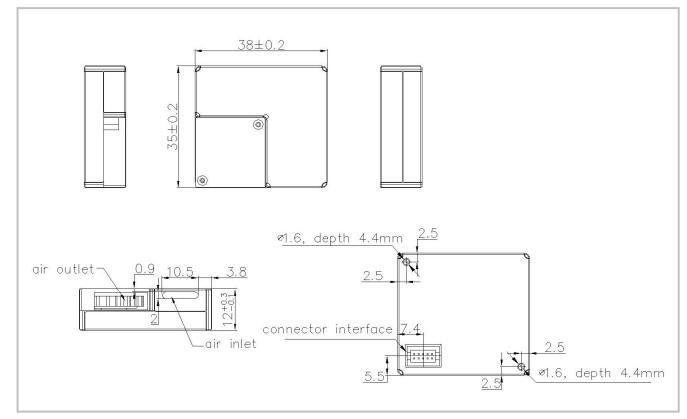
According to the above figure, the light source part of AM1002 is composed of a laser tube and a driving circuit. The detection part of the sensor is composed of light sensitive part which receives reflected light and amplifying circuit. Data processing and communication output are completed by microprocessor.

The gas flows into the module through the fan, when sampling particles pass through light beam (laser), there will be light scattering phenomenon, and scattered light will be converted into electrical signal (pulse) via light sensitive part. Electrical signal will be transformed into digital signals after amplifying circuit, smoothing and MCU processed.

Temperature and relative humidity is measured by sensor directly and data is transferred to MCU. MOX type VOC sensor is integrated, which has extremely high sensitivity to various kinds of organic volatile gases such as formaldehyde, benzene, ethanol, formic acid, nicotine and some inorganic gases like carbon monoxide, ammonia and hydrogen.

Dimensions and Connector

1. Dimensions (Unit mm, tolerance ±0.2 mm)



2. I/O Connector Pin out

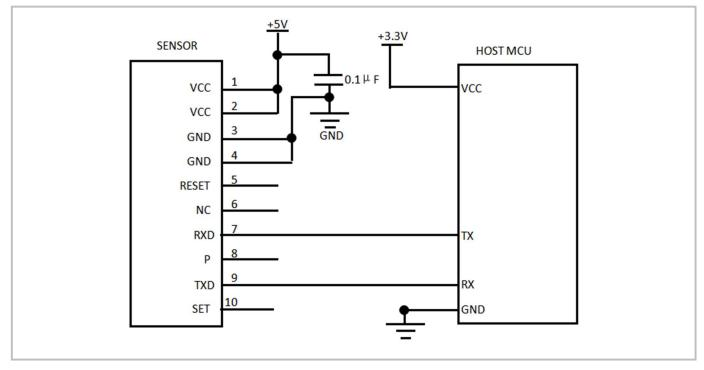
0	e
2	0
Scale 4:1	

No.	Pin	Description			
1	VCC	Power input (+5V)			
2	VCC	Power input (+5V)			
3	GND	Power input (ground terminal)			
4	GND	Power input (ground terminal)			
5	Reset	Reset (Low level is reset, floating is default)			
6	NC	NC			
7	RXD	UART receiving			
8	NC	Keep floating			
9	TXD	UART sending			
10	Set	Set (TTL level @3.3V, high level or floating is normal working status, while low level is sleeping			

Item	Part Number	Pitch	
Connector	JSD-BH-312-002	1.25 mm	

Typical Application Circuit

UART Application



Communication Protocol

1. General Statement

1) The data in this protocol is all hexadecimal data. For example, "46" for decimal [70].

2) [xx] is for single-byte data (unsigned, 0-255); for double data, high byte is in front of low byte.

3) Baud rate: 9600; Data Bits: 8; Stop Bits: 1; Parity: No

4) It is default by continuously mode after powering on. Working mode will not be saved after powering off.

2. Format of Serial Communication Protocol

Sending format of software:

Start Symbol	Length	Command	Data 1	Data n.	Check Sum
HEAD	LEN	CMD	DATA1	 DATAn	CS
11H	XXH	XXH	XXH	 XXH	ХХН

Detail description on protocol format:

Protocol Format	Description		
Start symbol	Sending by software is fixed as [11H], module respond is fixed as [16H]		
Length	Length of frame bytes= data length +1 (including CMD+DATA)		
Command	Command		
Data	Data of writing or reading, length is not fixed		
Check sum Cumulative sum of data = 256- (HEAD+LEN+CMD+DATA)			

3. Command Table of Serial Protocol

Item No.	Function Description	Command
1	Read measurement result	0x16
2	Read software version number	0x1E
3	Read serial number	0x1F

4. Detail Description of Protocol

4.1 Read Measurement Result Send: 11 01 16 D8 Response: 16 13 16 DF1~DF18 [CS]

Response description:

1. DF1-DF2: TVOC concentration = DF1*256^1 + DF2, unit: ppb

2. DF3-DF4: reserved

3. DF5-DF6: PM1.0=DF5*256^1 + DF6, unit: µg/m3

4. DF7-DF8: PM2.5= DF7*256^1 + DF8, unit: µg/m3

5. DF9-DF10: PM10+ DF9*256^1 + DF10, unit: μg/m3
6. DF11-DF12: Temperate= DF11*256^1 + DF12, unit: ℃ (real temperature((DF11*256^1 + DF12)-500) / 10)
7. DF13-DF14: humidity=DF13*256^1 + DF14, unit:1% (real relative humidity =((DF13*256^1 + DF14) / 10)
8. DF15-DF16: reserved
9. DF17-DF18: reserved

4.2 Read Software Version Number

Send: 11 01 1E D0 Response: 16 0E 1E DF1~DF13 [CS] Function: Read software version

Note: Software version="DF1~DF13" Should change the HEX code to ASCII code.

Example:

HEX code: 16 0E 1E 50 4D 20 56 31 2E 32 36 2E 35 2E 32 38 E9 ASCII code: PM V1.26.5.28

4.3 Read Serial Number

Send: 11 01 1F CF Response: 16 0B 1F DF1 DF2 DF3 DF4 DF5 DF6 DF7 DF8 DF9 DF10 CS Function: Read serial number

Note:

Serial number = (DF1*256+DF2), (DF3*256+DF4), (DF5*256+DF6), (DF7*256+DF8), (DF9*256+DF10)

Example:

Response: 16 0B 1F 00 00 00 7E 09 07 07 0E 0D 72 9E Serial number: 126 2311 1806 3442

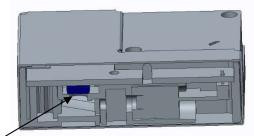
User Attention

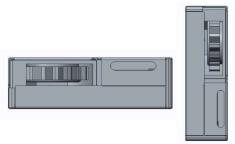
•The sensor is for household electronics products. For application of medical, mining, disaster preparedness, which needs high security and high dependence, this sensor is not suitable.

Please do not use it in bad dusty environment and close sampling port.

• Avoid using the sensor under situation with strong magnetic, such as situation close to stereo speaker, microwave oven, induction cooking.

•When install the sensor, make sure the inlet and outlet is unobstructed, and cannot be fronted onto large air stream. There are two sides cannot be put downwards (As below pictures), In case of dust deposition on the surface of sensitive device, dust deposition will affect accuracy of sensor.





Lens of photo diode- shall be downward

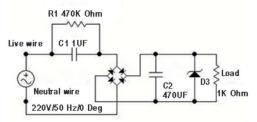
Inner crossing section drawn

Recommend installation

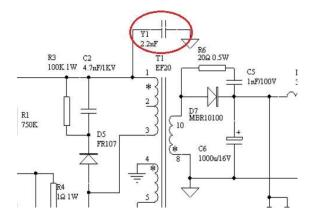
•The metal case of sensor connects with the DC ground of inner circuit directly, which will cause safety problem if touching with DC ground. To avoid this problem, Sensor should be internally installed and no permit for touching sensor before power off.

•There is no high pressure transient protection circuit of the sensor. The power supply of the sensor should be stable 5V and low noise. Please refer to the working current in specification table.

If use RC to decrease voltage, metal case will contact with 220V phase line or null line, special protection is needed.

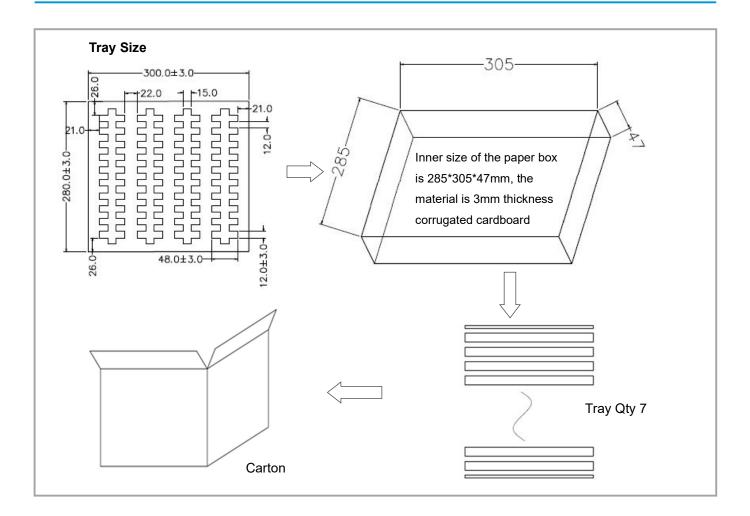


If isolated switch power supply is adopted to obtain DC power, then capacitance between the DC ground and the AC ground shall be ≤ 2.2 nF and voltage withstand ≥ 3 kV.



•This product is defined as 3R laser product according to 《GB7247.1-2012 laser product safety》 with laser radiation inside. Please avoid direct illumination on the eye.

Package Information



Sensor per Tray	Tray Qty	Sensor per	Carton Dimensions	Packing Material
40 pcs	7 layers	280 pcs	395*310*330 mm	Red Anti-static EPE

After-Sales Services and Consultancy

Cubic Sensor and Instrument Co.,Ltd.

Tel: +86 (0)27 81628827 Fax: +86 (0)27 81628821 Add: Fenghuang No.3 Road, Fenghuang Industrial Park, Eastlake Hi-tech Development Zone, Wuhan 430205, China E-mail: info@gassensor.com.cn