

# **ERIEZ**

• PERMANENT MAGNETS FOR LIFTING STEEL •





SafeHold® Lift Magnets



# Additional Lift Magnet Considerations

### **Load Factors**

Thin sheets, rough and irregular surfaces, odd shapes and scale all affect holding power adversely and must be considered in establishing a safety factor. The magnet must be positioned on the load's center of gravity. Tilted or unbalanced loads significantly affect the holding power of the magnet.

### Capacity

Maximum attractive force is approximately twice the rated lifting capacity. Capacity ratings listed are on flat, clean, polished steel plate with magnet face in full contact with the load surface. The load factors listed should be taken into account when determining appropriate safety factors for a given load. A minimum of 3 to 1 safety factor must be applied based on the actual breakaway force for a given load. Refer to **ASME Standard B30.20** for inspection and operating procedures of Close Proximity Operated Lifting Magnets and read the Operating Manual before using magnet.

### **Application Information**

Plates:								
Material		Material Temp	F°					
Maximum:	Thickness	Width	Length	Weight				
Minimum:	Thickness	Width	Length	Weight				
Are plates s	eparated? Yes	No	_ No					
Bar/Pipe	∋:							
Material		Material Temp	F°					
Maximum:	O.D	I.D	Length	Weight				
Minimum:	O.D	I.D	Length	Weight				
Bundles:								
Material		Max O.D	)					
Length		Weight						
Method of b	oanding:							
Tightly Loosely		Wire	Strapping					
Describe bu	ındle make-up and	provide sketch:						

# Service, Repair & Certification

Eriez' lift magnets are built in compliance with ASME B30.20. Eriez can inspect your magnets to ensure they remain in compliance. Our procedure includes:

- Inspection of lift magnet surface and resurfacing of poles, if needed
- Inspection of all other parts
- · Replacement of any missing parts
- · Repair/replacement of all damaged parts
- · Replacement of warning labels and capacity markings
- · Load testing and certification

Eriez' certified repairs come with a one-year "As New" warranty





# SafeHold Permanent Lift Mag

# EATURES



Lift, move or position round or flat materials with the same magnet. Super compact rare earth SafeHold RPL series permanent lift magnets offer the flexibility to handle multiple operations.

- · Powerful rare earth magnets
- · Lift flat and round material
- Five models with capacities up to 5,000 lbs on flat and 1,250 lbs on round material
- Locking mechanism built into handle for one hand operation
- Manual On/Off
- No power supply required





Manually operated rare earth permanent lift magnets offer high capacity and versatility for their size and cost. Extremely easy to operate, these magnets are capable of handling flat and round material.

- · Powerful rare earth magnets
- Lift flat and round material
- Six models with capacities up to 3,500 lbs on flat and 2,700 lbs on round material
- Designed to handle wide ranges of diameters on round materials
- Easy to rotate handle with no backlash
- Manual On/Off
- · No power supply required

	Model#	RPL - 2	RPL - 7	RPL - 15	RPL - 25	RPL - 50	XPL - 3/2	XPL - 6/4	XPL - 10/6	XPL-17/12	XPL - 22/16	XPL - 35/27
F	lat - max cap (lbs.)	250	750	1,500	2,500	5,000	300	600	1,000	1,700	2,200	3,500
	n Thickness - max cap (in.)	I	I	1-3/4	1-3/4	2-3/8	3/8	1/2	3/4	1-1/4	2	2
n	Round - nax cap (lbs.)	125	375	750	1,250	_	200	400	600	1,200	1,600	2,700
Mir	n to Max OD (in.)	3 min	5 min	6-1/2 min	10 min	_	2-1/2 to 5	3 to 9	3 to 10	4 to 15	4 to 15	6 to 18
*	II Gauge	50	100	100	90	NR	90	100	120	150	160	160
ting	¹/₄ inch	110	250	260	220	NR	240	360	380	440	500	530
Ra	³/ <sub>8</sub> inch	180	500	670	600	NR	300	550	700	830	1,000	1,000
acit	<sup>1</sup> / <sub>2</sub> inch	210	680	1,050	900	NR	300	600	900	1,320	1,360	1,330
Capacity Ratings	³/ <sub>4</sub> inch	240	710	1,350	1,500	NR	300	600	1,000	1,550	1,680	2,080
	I inch	250	750	1,430	1,880	NR	300	600	1,000	1,630	2,000	2,830
ckn	I ¹/₄ inch	250	750	1,460	2,260	NR	300	600	1,000	1,700	2,000	2,830
Material Thickness	I 1/2 inch	250	750	1,460	2,400	3,660	300	600	1,000	1,700	2,100	2,960
teria	I 3/4 inch	250	750	1,500	2,500	4,000	300	600	1,000	1,700	2,100	3,260
Σ	2 inch	250	750	1,500	2,500	4,660	300	600	1,000	1,700	2,200	3,500
SL	A (in.)	3-9/16	6-3/8	9-1/8	10-5/8	14-7/8	3-3/8	4-1/2	5-5/16	5-5/16	5-5/16	6-1/8
sior	B (in.)	2-1/2	3-5/8	4-13/16	6-15/16	9-7/32	4	6-1/16	7-1/4	9-1/2	10-3/8	13-1/2
Dimensions	C (in.)	4-13/16	7-3/32	9-1/8	11-17/32	15-1/32	7-3/16	7-15/16	10-3/8	12-5/16	14-1/4	17-1/4
۵	Weight (lbs.)	7	22	53	110	276	16	33	59	93	114	217

\*Notes: I. Listed capacity ratings are on flat, clean, polished steel plate with magnet face in full contact with the load surface. 2. Material Thickness: Lifting capacity is lower on

## nets


### **EPL Series**



EPL Series Permanent Lifting Magnets can lift and transfer steel and iron without slings, hooks or cables. Make quick work of difficult time consuming steel handling.

- Highest rated capacity permanent lift magnet on the market
- Handle flat materials with ease
- Four models with capacities up to 7,500 lbs on flat material
- Easy to rotate handle with no backlash
- Manual On/Off
- No power supply required

### APL Series



The SafeHold APL series is ideal for loading and unloading steel sheets from anywhere that limits operator access. Permanent magnets turn on and off automatically, without having to manually release the magnet.

- Crane activated On/Off mechanization
- No manual-magnet activation required
- Handle flat materials with ease
- Four models with capacities up to 3,800 lbs on flat material
- · No power supply required

### **MPL Series**



These permanent magnets turn off and on with the actuation of a switch on the magnet or an optional pendant.

Lift, move or position in less time without having to manually release the magnet. Ideal for locations that limit operator access and they can handle both flat and round material.

- No risk of dropping load due to power failure
- No costly D.C. power supply

MDI 20/20

 No batteries to recharge or replace



Model #		MPL-30/20	APL - 38	APL - 24	APL - II	APL - 6	EPL - 75	EPL - 55	EPL - 28	EPL - 4
Flat - max cap (lbs.)	F	3000	3,800	2,400	1,100	600	7,500	5,500	2,800	450
in Thickness - max cap (in.)	М	1-1/4	2	2	1-1/4	1/2	I-3/4	2	1-1/4	1-1/4
und - max cap (lbs.)	Rou	3,000	_	_	_	_	_	_	_	_
in to Max OD (in.)	Mi	6 to 16	_	_	_	_	_	_	_	_
II Gauge	*	120	190	150	120	130	NR	NR	210	100
¹/₄ inch	Ratings	450	920	610	400	450	1,180	1,010	750	280
3/ <sub>8</sub> inch		900	1,440	1,070	620	530	2,080	1,960	1,320	360
<sup>1</sup> / <sub>2</sub> inch	Capacity	1,200	1,880	1,550	760	600	2,910	2,460	1,800	410
3/ <sub>4</sub> inch	Cap	1,200	2,410	1,780	780	600	3,680	2,680	2,180	420
I inch	ess (	2,400	2,610	1,980	880	600	4,700	3,900	2,280	440
I ¹/₄ inch	skn	3,000	3,460	2,160	1,100	600	6,450	4,690	2,800	450
I 1/2 inch	I Thi	3,000	3,660	2,260	1,100	600	6,520	4,750	2,800	450
I 3/4 inch	Material	3,000	3,780	2,330	1,100	600	7,500	4,840	2,800	450
2 inch	Ma	3,000	3,800	2,400	1,100	600	7,500	5,500	2,800	450
A (in.)	SL	9-7/8	18-1/4	14	10-13/16	10-5/16	15-7/8	14 1/2	11-7/16	2-7/8
B (in.)	sion	15-1/2	12	11-15/16	11-15/16	9-9/16	14	12	11-13/16	9-1/2
C (in.)	imensions	24-7/8	25-15/16	24-3/16	21-1/2	17-1/4	23-7/8	19-5/8	16-1/16	10-1/4
Weight (lbs.)	Ö	367	514	401	291	167	586	374	235	40

# SafeHold Lift Magnets

Eriez' SafeHold® Permanent Lift Magnets are ideal for carrying semi-finished products such as machined parts, castings, press molds, steel plates, bars, tubes and more. These magnets are available in ceramic and rare earth models, lift up to 7,500 pounds, need no outside power source and can be turned on and off with ease.

### **Flats**

- unload raw material
- load plates to burn/laser tables
- unload parts after cutting
- use multiple magnets on a spreader beam for large pieces



### Structural 1

- move/position angles, channels and tubes for welding
- handle both square and round structural tubing



### Rounds

- excellent for loading bar stock into lathes
- wide range of diameters can be handled
- custom pole shoes available on some models if required



### Irregular Shapes

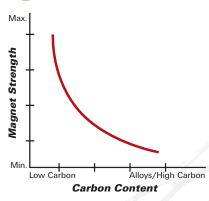
- handle castings, both finished and rough
- move frames, small fabrications, etc.



# Lift Magnet Considerations

### Carbon Content

Magnet capacity is based on lifting low carbon steel. Materials containing less iron and more carbon will reduce lifting capacity.



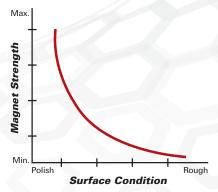
### Sag - Unsupported Overhang

The holding power of a magnet is rated with the pull of the load perpendicular to the face of the magnet. Sagging or bending of the load at the ends causes a force that is not perpendicular to the magnet face. This "bending" causes a peeling action that may strip the load off the magnet. To ensure

the overhang of a flexible load falls within acceptable limits,
refer to the chart below. Beyond these limits, multiple magnets will be
required.

### Surface Condition (Air Gap)

Paint, coatings, scale, ice or other materials between the load surface and the magnet will adversely affect the holding power of the magnet. Magnet face and load surface must be clean and smooth.



UNSUPPORTED OVERHANG	12"	18"	24"	30"	36"	48"	60"	72"
MATERIAL THICKNESS	AMO	AMOUNT OF SAG IN MATERIAL CAUSED BY ITS OWN WEIGHT (inches)						
22 Ga. (.0299")	11/32	1-11/16	5-5/16	13-5/32				
18 Ga. (.0478")	1/8	11/16	2-3/32	5-5/32	10-5/8		ISAI	FE
16 Ga. (.0598")	3/32	7/16	1-11/32	2-9/32	6-3/4	21-9/16		
14 Ga. (.0747")	1/16	9/32	7/8	2-1/8	4-3/8	13-13/16		
11 Ga. (.120")		3/32	11/32	13/16	1-11/16	5-11/32	13-1/32	
3/16		1/16	1/8	5/16	11/16	2-3/32	5-1/8	10-5/8
1/4		1/32	3/32	3/16	3/8	I-7/32	2-15/16	6-3/32
5/16			1/16	1/8	1/4	25/32	I-7/8	3-29/32
3/8			1/32	3/32	5/32	17/32	1-15/16	2-23/32
1/2				1/16	3/32	5/16	3/4	1-17/32
3/4					1/16	1/8	5/16	11/16

### **GLOBAL LEADER IN SEPARATION TECHNOLOGIES**

### **HEADQUARTERS**

2200 Asbury Road • Erie, PA 16506-1402 U.S.A. 1-814-835-6000 • eriez@eriez.com • www.eriez.com



**AUSTRALIA** 

Epping, Victoria +61 3 8401 7400



BRAZIL

Belo Horizonte, Minas Gerais 55 31 3281 9108



CANADA

Delta, British Columbia +1 604-952-2300



CHILE

Las Condes, Santiago 56 2 29523400



Qinhuangdao and Tianjin 86-22-8390-4608



**GERMANY** 





INDIA

Athipet, Chennai 91-044-2652-5000



JAPAN

Urayasu, Chiba +81-47-354-6381



**MEXICO** 

Querétaro, Tlalnepantla 52 555 321 9800



PERÚ Surco, Lima 51 1 719 4150



**SOUTH AFRICA** 



Boksburg, Gauteng 27-11-444-9160



UNITED KINGDOM
Bedwas, Caerphilly 44-29-2086-8501



**UNITED STATES** Erie, Pennsylvania

1-814-835-6000



Note: Some safety warning labels or guarding may have been removed before photographing this equipment. Eriez, Eriez Flotation and Eriez Magnetics are registered trademarks of Eriez Manufacturing Co, Erie, PA

1023-AHA-IM-MC ERIEZ MANUFACTURING CO ©2023 ALL RIGHTS RESERVED PRINTED IN USA